

OPTICAL TRANSMISSION

HYU-NE-SW-U24F001 HYU-NE-SW-U16F001

USER MANUAL

HYU-NE-SW-U24F001 HYU-NE-SW-U16F001





Packing List

- ▶ 1*Network Switch
- ▶ 1*Power Cable
- ► 1*User Guide (Warranty Card is included)

Please contact us immediately if there is any shortage or damage

2 CATEGORY

Feature

16(24)*10/100Mbps or 10/100/1000Mbps auto-sensing RJ45

- ports, auto MDI/MDIX; 2*Uplink Fiber/RJ45 ports(Only the
- models with Uplink port) IEEE 802.3, IEEE 802.3u, IEEE 802.3x,
- △ IEEE 802.3ab, IEEE802.3z
- Support 10/100M or 10/100/1000M auto-negotiation for full
- o duplex and half duplex.

Plug and play, no need more configuration.

Automatic identification to parallel and cross lines. Simple the

network architecture and maintenance

Support desktop/rack mounted installation.

Technical Specification

Network Media: 10Base-T: UTP Cat.3/4/5; 100BASE-TX: UTP Cat.5/Above; 1000BASE-TX: UTP Cat.5e/Above (Gigabit models only)

Standard Protocol: IEEE802.3,IEEE802.3u,IEEE802.3x, IEEE802.3ab, IEEE802.3z

Forwarding Rate: 1.488Mbps@64byts/14.88Mbps@64byts

Switching performance: Store and Forward Mode/ 8K MAC self-learning. 3.2~52G Back-bound Bandwidth Working Environment: Working Temperature:-20 $^{\circ}$ C~55 $^{\circ}$ C

Storage Temperature: -20°C~75°C

Working Humidity: 10%~90% Non-condensing Storage Humidity: 5%~90% RH Non-condensing

Dimension: 243*135*44mm (16-Port); 312*178*44mm (24-Port)

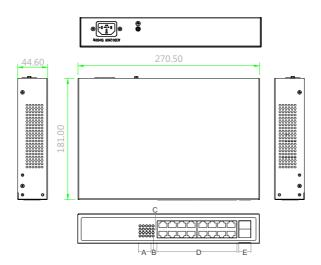
Power Consumption: ≤18W

Models Description

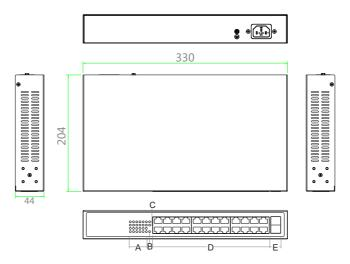
16+2 Port 10/100/1000M Network Switch: 16*10/100/1000M RJ45 Ports + 2*gigabit SFP Ports, Total power consumption <13W. Built-in power supply.

24+2 Port 10/100/1000M Network Switch: 24*10/100/1000M RJ45 Ports + 2*gigabit SFP Ports, Total power consumption <18W. Built-in power supply.

Dimension



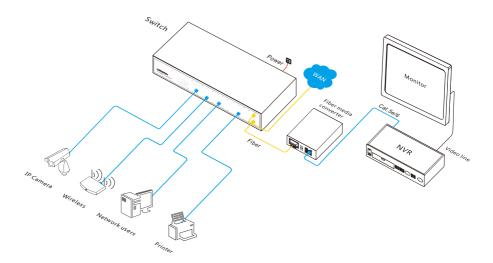
A. 16*LINK/ACT LED Indicator for RJ45 Port D.16/24*RJ45 Ports



B: PWR Led Indicator C: Uplink Port LED Indicator E.2*Uplink Gigabit Fiber/RJ45 Ports

Application

Plug and play, no need for more configuration.



Indicator Instruction

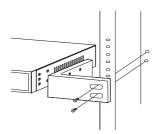
Indicator	Status	Description
Power Led Indicator : PWR	Green Led ON	Working normally
	OFF	Power off
Link Led Indicator : Link	Yellow Led BLINK	Data is under transmission
	Yellow Led ON	Connected with 10/100/1000M
	OFF	Without any network device connected
1000M Uplink Port	Green Led BLINK	Data is under transmission
	Green Led ON	Connected with 1000M network device
	OFF	Without any network device connected

19" Cabinet Installation Display

Before installation, please check if the power supply specification matches with the required; AC100-240V, 50/60Hz.

After installation, please check:

If there is enough space for heat sink; if the power socket is suitable for switch specification; if the power, switch and rack are properly grounded and if the connection between switch and other network equipments are normal.





For Inquiries, Please Contact:

Security Shop Vladimira Popovica 6/6/A606 11070 Novi Beograd, Serbia Tell +381 11 318 68 68 office@securityshop.rs

Imported/Distributed by Security Shop Doo Licensed by Hyundai Corporation Holdings, Korea Delivery and After Service shall only be covered within Serbia